

Melbourne Testing Services Pty Ltd Delivery Address: Postal Address: 1/15 Pickering Road PO Box 5111

1/15 Pickering Road Mulgrave Vic 3170

Telephone: Facsimile:

Email Address:

Web Address:

Brandon Park Vic 3150 61 3 9560 2759 61 3 9560 2769 info@melbtest.com.au

www.melbtest.com.au

## **Mechanical Testing**

- Anchorages
- Bending
- Calibration
- Compression
- Concrete
- Covers and Grates
- Fasteners
- Fatigue
- Formwork
- Jacks and Stands
- Lifting Devices
- Proof Load
- Reinforcing Products
- Scaffolding
- Structures
- Tensile





#### Melbourne Testing Services Pty Ltd

Telephone:03 9560 2759Facsimile:03 9650 2769Email:info@melbtest.com.auWeb:www.melbtest.com.au

## IN CONFIDENCE TO THE CLIENT REPORT NO: MT-18/064-A

## LOAD TESTING OF A TILED 12" PARALLEL POOL GRATE FOR CLASS A


CLIENT: **DALDORADO** ATTENTION: ROBERT LAWSON 5/99 HUMPHRIES ROAD FRANKSTON SOUTH VIC 3199

DATE OF TEST: JANUARY 19<sup>TH</sup> 2018

DATE OF REPORT: JANUARY 30<sup>th</sup> 2018

#### **TEST SYNOPSIS:**

Interlocking modular pool grate sections with bonded ceramic tiles were delivered to the MTS laboratory for load testing (see Fig. 1). At the request of the client, DALDORADO, the grate section assembly was to be Type Tested for **Class A** in accordance with AS 3996 — 2006 ACCESS COVERS AND GRATES; CLAUSE 4.2.1.2 and APPENDIX C. Following testing to AS 3996, the specimen was to be loaded in compression until cracking/fracture of the tile material was observed.



Upon arrival at the laboratory the following details and nominal dimensions were recorded:

Specimen I.D.:	'Tiled Parallel' Grate	
Grate Width:	304.8 mm (12")	
Assembly Length:	609.6 mm (24")	
Tile Spacing:	8 mm	
Tile Dimensions:	90 mm wide $\times$ 10.6 mm thick	
Materials:	PVC Grate, Ceramic Tiles	
PVC Grate Details:	Grate Details: As per MTS report MT-17/684	
Circular Opening (CO):	241 mm	

Fig. 1 'Tiled Parallel' Pool Grate Section as Delivered

#### **TEST PROCEDURE:**

The tiled access cover grate was aligned centrally under the actuator of a calibrated universal testing machine (UTM). The grate was rigidly supported on two (2) parallel edges with a free span of 241 mm to replicate the bearing conditions typically seen in service (see Fig. 2). A series of displacement transducers was used to measure the net deflection at the centre of the cover throughout testing. All compressive test loads were applied vertically to the centre of the cover grate via a  $180 \times 180$  mm square loading platen. Test load and deflection were recorded autographically during testing using a computerised data acquisition system.



## Serviceability Design Load

Serviceability Design Load (SDL) testing was conducted in accordance with AS 3996 CLAUSE C4.5 and C4.6. Prior to testing, the displacement transducers were balanced to establish a deflection datum. Test load was applied at a rate of 1 kN/s until the SDL of **6.7 kN** was achieved, as specified by TABLE 3.1 of AS 3996 for Class A covers. After maintaining the SDL for five (5) seconds, the change in deflection at the centre of the test cover was recorded and the test force removed. Following removal of the SDL, any permanent deformation of the grate was logged. This process was repeated a total of five (5) times as per the requirements of AS 3996 – 2006 CLAUSE C4.3.

## **Ultimate Limit State**

The Ultimate Limit State (ULS) test immediately followed completion of the SDL test and was conducted in accordance with AS 3996 - 2006 CLAUSE C4.7. The ULS load of **10 kN**, as specified by TABLE 3.1 of AS 3996 - 2006 for Class A covers, was applied at a constant rate of 1 kN/s to the centre of the tiled grate and held for a period of 30 seconds. The test load was then removed and the specimen was inspected for visible signs of cracking, collapse or other similar forms of structural failure.



FIG. 2 Grate Test Set-Up

## **Onset of Cracking in the Bonded Tiles**

Upon complete of the AS 3996 load tests, the tiled grate was reinstalled centrally in a UTM. Compressive test force was then gradually applied to the specimen until cracking was observed on the top surface of the tile material with a corresponding reduction in load carrying capacity.

## **TEST OBSERVATIONS:**

## Serviceability Design Load

During the initial SDL application of 6.7 kN, the loaded net deflection was recorded to be **1.3 mm** at the centre of the cover which is less than the maximum allowable deflection of 5.4 mm, as required by TABLE 4.2 of AS 3996 - 2006 for a Class A access cover grate with a circular opening of 241 mm.

Upon conclusion of the SDL test, the net permanent set at the centre of the grate was recorded to be **0.1 mm** which is less than the maximum allowable permanent set of 2.4 mm, as required by TABLE 4.2 of AS 3996 – 2006 for a Class A access grate with a circular opening of 241 mm.

## Ultimate Limit State

The tested pool grate was observed to sustain the ULS load of 10 kN for 30 seconds without visible signs of cracking, collapse or other structural failure.

## **Onset of Cracking in the Bonded Tiles**

An edge tile abruptly fractured near the loading pad at a compressive load of 15.7 kN (see Fig. 3).




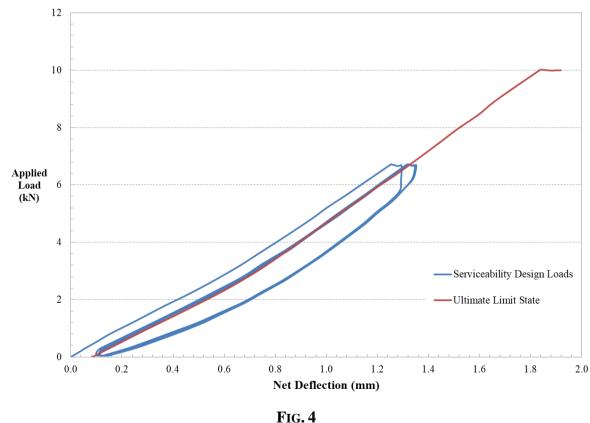


FIG. 3 Fractured Ceramic Tile

## **TEST DATA:**

Test curves for the Serviceability Design Load and Ultimate Limit State are provided in Figure 4. A summary of the displacement and force at the onset of cracking in the bonded tiles is presented in Table 1.



**TEST CURVES** 



Accredited for compliance with ISO/IEC 17025. The results of the tests included in this document are traceable to Australian/National Standards. This document shall not be reproduced except in full. Laboratory Accreditation No: 1047.

Page **3** of 4 Melbourne Testing Services Pty Ltd

Compressive Load		Specimen Displacement
(kN)	(mm)	( <b>mm</b> )
15.7	3.2	2.7

# TABLE. 1LOAD AND DISPLACEMENT DATAAT THE ONSET OF CRACKING

#### SUMMARY

The DALDORADO 12"  $\times$  24" 'Tiled Parallel' grate assembly, as tested and reported herein, is compliant to the Type Test requirements as specified in AS 3996 – 2006 CLAUSE 4.2.1.2 for a Class A cover with a circular opening of 241 mm.

NOTES:

- Melbourne Testing Services (MTS) Pty Ltd shall not be liable for loss, cost, damages or expenses incurred by the client or any other person or company, resulting from the use of any information or interpretation given in this report. In no case shall Melbourne Testing Services Pty Ltd be liable for consequential damages including, but not limited to, lost profit, damages for failure to meet deadlines and lost production arising from this report. This document shall not be reproduced except in full and relates only to the items tested.
- 2. It remains the responsibility of the client to ensure that the samples tested are representative of the entire product batch.
- 3. MTS shall take no responsibility for the procurement and authenticity of the test product as described herein.
- 4. This report is specific to the test items in their state at the time of testing. It should not be taken as a statement that all products in all states of repair, would also perform in the same manner.
- 5. Testing of the cover/grate as reported herein is strictly conditional on the cover/grate being fully rigidly supported. MTS shall therefore take no responsibility for the performance of cover/grate supported in conditions other than those as outlined herein.
- 6. MTS shall take no responsibility for the assembly procedures or installation used for the test items as described herein.
- This report is specific to the load and deflection requirements for type testing in accordance with AS 3996 2006 Clause 4.2.1.2 and Appendix C. This report in no way addresses the compliance of the test item to any other requirement specified in AS 3996 or any other Australian or international standards that may apply

GAVIN VAN DEVENTER AUTHORISED SIGNATORY

Rheiz

**BRENDAN LEIS** TEST ENGINEER



Accredited for compliance with ISO/IEC 17025. The results of the tests included in this document are traceable to Australian/National Standards. This document shall not be reproduced except in full. Laboratory Accreditation No: 1047.

Page **4** of 4 Melbourne Testing Services Pty Ltd